



BECAUSE YOU APPRECIATE BEAUTY IN ALL ITS FORMS





## **BOLD ELEGANCE**

The power and appeal of the PEUGEOT 508 immediately catches your eye.

With its low-slung body, tautly drawn lines and muscular, steely style, the PEUGEOT 508 possesses a sleek and innovative spirit. The refined design also boasts premium GT detailing and the latest-generation lighting signature.

Inside, the sophisticated styling continues with a beautifully appointed interior featuring contemporary materials and truly opulent seating trimmed in high-grade full grain Nappa leather<sup>1</sup>.

The PEUGEOT 508 is available as a spacious Sportswagon or stylish Fastback with a choice of drivetrains.



## **DESIGN & TECHNOLOGY**



### BESPOKE SEATING COMFORT

Sumptuous wraparound driver and passenger seats impart optimum comfort — with superior ergonomics, multi-point electric adjustment, a multi-point massaging system, driver seat memory and heating in the base and lower back rest. While Active Suspension allows the driver to control suspension by selecting normal, comfort or sport mode.



## SAFETY TECHNOLOGY

Featuring an extensive range of technological equipment, the PEUGEOT 508 is fitted with the brand's latest -generation Advanced Driver Assistance Systems that reinforce safety, including Highway Positioning Assist with Lane Keeping Assist, Blind Spot Detection & Advanced Autonomous Emergency Braking.



### PERFECT SOUND

The system from premium French Hi-Fi producers FOCAL® boasts pure and detailed sound reproduction for those seeking leading-edge sound quality.

Equipped with ten speakers, the finest acoustics technologies and an output of 515 watts, the PEUGEOT 508 offers crystal clear sound.

1. Leather appointed seats are a combination of genuine leather & synthetic materials for durability and are not wholly leather.

X Take the controls in the PEUGEOT i-Cockpit™ and experience the verv latest in car interior design, with a compact multi-function steering wheel, configurable 12.3" head-up digital instrument panel and 10" high definition touchscreen, any journey, no matter the distance will be a delight.



### PLUG-IN HYBRID TECHNOLOGY Available in 508 GT PHEV Fastback



### PLUG-IN HYBRID MOTOR


The plug-in hybrid motor provides a powerful, fluid and efficient driving experience in all conditions. Enjoy the versatility of all-electric mode producing zero emissions, a silent performance with reduced vibrations and sharp acceleration thanks to instant engine torque.

The 1.6-litre engine produces a combined 165kW for a rewarding & stimulating driving experience.

## e-EFFECIENT AUTOMATIC

The PEUGEOT 508 GT PHEV Fastback is equipped with the new electrified Effecient Automatic 8 speed Transmission (e-EAT8) offering rapid and smooth gear shifts, with the option to manually change gear using the paddles mounted on the steering column.





## LITHIUM-ION BATTERY

The 300V high-voltage battery is the Lithium-ion type and is conveniently located under the rear seats to preserve cabin and cargo space.

The battery comes with an 8-year or 160,000 km warranty<sup>1</sup> for 70% of its 11.8kWh capacity.

## CHARGING YOUR PEUGEOT PLUG-IN HYBRID

Whether home charging or public charging, your PEUGEOT plug-in hybrid is designed to make life easy and to keep your mobile wherever you are.



### PRIVATE CHARGING

A Wallbox is PEUGEOT'S recommendation for optimum charging at home.

This method will efficiently charge your vehicle in just a few hours using the cable which comes with your vehicle.



### PUBLIC CHARGING

Utilising the expanding network of public infrastructure is an easy way to top-up range on the go, with many easy to use apps available for you on your smart phone.



### MYPEUGEOT APP

Use the MyPeugeot app to access your owner's handbook online, check servicing & maintenance schedules, as well as fuel tank levels and odometer readings.

It's also perfect for trip planning - sending that information to your car's built-in navigation or checking where you parked.



## DRIVING RANGE

Enjoy travelling both short and long distances in your PEUGEOT plug-in hybrid, including a driving range of up to 55km WLTP<sup>1</sup> in 100% electric driving mode. Tips to help optimise the driving range of your PEUGEOT:

## THE POWER INDICATOR

Monitor energy consumption in real time, using the indicator on your dashboard, for efficient management of your vehicle's driving range.

## HYBRID MODE

When in hybrid mode the electric motor and petrol engine work together depending on the driving style and type of road.

### REGENERATIVE BRAKING

When you release the accelerator the electric motor act as a generator, slowing the vehicle and recharging the battery.

<sup>1.</sup> The electric range achieved in real world conditions will depend upon a number of factors including, but not limited to: the accessories fitted (pre and post registration); the starting charge of the battery; variations in weather, driving styles and vehicle load. The WLTP (Worldwide Harmonised Light Vehicles Test Procedure) is used to measure fuel consumption, electric range and CO<sub>2</sub> figures.

## **RANGE HIGHLIGHTS**



### **508 GT FASTBACK**

#### DRIVETRAIN

- 1.6L Petrol Turbo 165kW
- 8-speed Efficient Automatic
- Transmission (EAT)

#### TECHNOLOGY

- 12.3" digital driving cluster
- 10″ HD touch-screen
- Keyless entry & push button start
- 3D satellite navigation
- Lane Positioning Assist
- Adaptive Suspension System

### **SAFETY**<sup>1</sup>

- Autonomous Emergency Braking
- Lane Keeping Assistance
- Blind Spot Detection
- Auto Highbeam
- Adaptive Cruise Control with Stop & Go function

#### INTERIOR

- Nappa mistral full grain leather seat trim<sup>2</sup>
- Satin chrome door handles, dash & instrument panel trim
- Leather steering wheel
- FOCAL<sup>®</sup> premium 10 speaker Hi-Fi system
- Automatic dual zone climate control

#### EXTERIOR

• 19" Augusta two tone finish diamond cut alloy wheels

#### OPTIONAL

 Opening panoramic glass sunroof



### 508 GT SPORTSWAGON

Additional to GT Fastback Specifications

#### FEATURES

- Nera black roof rails
- OPTIONAL
- Opening panoramic glass
- sunroof
- with rear seats up Additional 243 litre boot volume
- with rear seats folded



1. Safety technologies are designed to assist the driver and are not a substitute for safe driving practices. 2. Leather appointed seats are a combination of genuine leather & synthetic materials for durability and are not wholly leather.



## **508 GT PHEV FASTBACK**

Additional to GT Fastback Specifications

#### DRIVETRAIN

Combined power output 165kW

#### • 1.6L Petrol Turbo 133kW

- Front axle electric motor 81kW
- Electronic 8-speed Efficient Automatic Transmission (e-EAT)

#### TECHNOLOGY

- Hybrid, Electric and Sport driving modes
- 55km (WLTP<sup>3</sup>) electric-only driving range
- 11.8kWh Lithium-ion battery
- 3.7kW on-board charger

#### BATTERY CHARGING **& WARRANTY**

- Charge to full in approximately 5 hours<sup>4</sup>
- Home charging cable
- 8 years or 160,000km battery warranty<sup>5</sup>

#### OPTIONAL

• Opening panoramic glass sunroof



3. The electric range achieved in real world conditions will depend upon a number of factors including, but not limited to: the accessories fitted (pre and post registration); the starting charge of the battery; variations in weather, driving styles and vehicle load. The WLTP (Worldwide Harmonised Light Vehicles Test Procedure) is used to measure fuel consumption, electric range and CO<sub>2</sub> figures. 4. Charging times are dynamic depending upon a variety of variables, including the starting battery charge, charging equipment and ambient temperature. 5. Whichever occurs sooner, from vehicle's warranty start date.

# Additional 43 litre boot volume



## UPHOLSTERY & TRIM

UPHOLSTERY: Full grain Nappa leather<sup>1</sup> DASH & DOOR TRIM: Carbon effect







1. Leather appointed seats are a combination of genuine leather & synthetic materials for durability and are not wholly leather.

## PAINT FINISHES







PEARLESCENT WHITE<sup>1</sup>

Note: Paint colours are representative only and subject to variation due to the printing process. 1. Optional extra

## **TECHNICAL DATA**







18″ Sperone

Two tone finish diamond

cut alloy wheels

(Standard on GT PHEV)

VARIANT	GT FASTBACK	GT SPORTSWAGON	GT PHEV FASTBACK
DRIVETRAIN	1.6 litre turbo petrol	1.6 litre turbo petrol	1.6 litre turbo petrol & 1 electric motor
TRANSMISSION	8-speed automatic	8-speed automatic	8-speed automatic
MAXIMUM POWER (kW @ RPM)	165 @ 5500	165 @ 5500	165kW
ACCELERATION 0-100km/h (sec) <sup>1</sup>	8.1	8.2	8.3
FUEL CONSUMPTION (I/100km) <sup>2</sup> City Highway Combined	6.8 4.8 5.5	6.8 4.8 5.5	n/a n/a 1.8
CO <sup>2</sup> EMISSIONS (g/km) <sup>2</sup>	127	127	40.1

## WHEELS

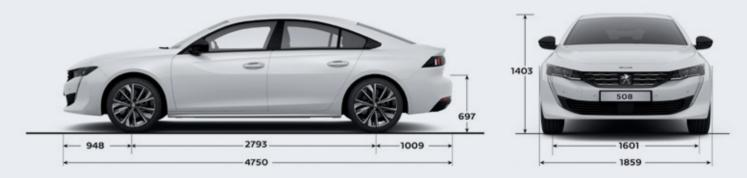


19" Augusta Two tone finish diamond cut alloy wheels (Standard on GT Fastback & Sportswagon)

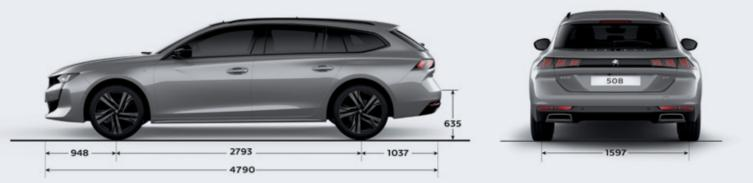
1. Driver only. 2. Fuel consumption and carbon dioxide (CO2) emission figures quoted are measured in accordance with Australian Design Rule 81/02 and are for comparison purposes only. Real world results may vary based on individual driving circumstances e.g. traffic conditions, driving style, vehicle modifications, fuel quality, climatic conditions etc. Quoted figures may not reflect real world fuel consumption and carbon dioxide (CO2) emissions.

## DIMENSIONS (mm)

## 508 GT FASTBACK & GT PHEV FASTBACK



### 508 GT SPORTSWAGON





# EQUIPMENT

- STANDARD
- O OPTIONAL
- UNAVAILABLE



GT FASTBACK GT SPORTS- G

1		
GT FASTI	BACK	



GT SPORTS-WAGON GT FASTBACK GT FASTBACK PHEV

	GIFASIBACK	GI SPORIS- WAGON	PHEV
SAFETY & SECURITY			
Emergency braking system with video camera & radar (AESB2)	•	•	•
Blind Spot Detection (BSD)	٠	٠	•
Highway Integrated Assist (HIA)	•	•	•
Lane Keeping Assistance (LKA) with Road Edge Detection	•	•	•
Advanced Driver Attention Alert (DAA3)	٠	•	•
Auto Highbeam	٠	•	•
Adaptive Cruise Control with Stop & Go function	٠	٠	•
Three front optimised safety headrests & rear retractable headrests, height adjustable	٠	٠	٠
Front ventilated disc brakes, rear disc brakes	٠	•	•
Gear Shift Indicator	٠	•	•
Two ISOFIX child seat fittings (in the outer rear seats)	٠	•	•
Speed limit recognition & recommendation	٠	٠	•
Forward Collision Warning	٠	•	•
Exterior temperature indicator with ice warning	٠	٠	•
Anti-lock Braking System (ABS) with Electronic Braking Distribution (EBD) & Emergency Braking Assistance (EBA)	٠	٠	٠
Airbags: Driver & front passenger side airbag	•	•	•
Airbags: Front & rear curtain airbags	٠	•	•
Automatic hazard light activation upon heavy brake application	٠	•	•
Dynamic Stability Control (CDS) & Electronic Anti-skid System (ASR)	٠	٠	٠
Electric child locking functionality on rear windows $m{\delta}$ doors	٠	•	•
Front three-point retractable seatbelts, height-adjustable, with pretensioners and force limiters	٠	•	•

SAFETY & SECURITY			
Three rear three-point retractable seatbelts with pretensioners and force limiters in the outer rear seats	٠	٠	٠
Seatbelt unfastened on the move audible and visual alert for front and rear seats	٠	٠	٠
Adaptive rear lighting system	٠	٠	•
Self levelling headlamps	٠	٠	٠
Steel space saver spare wheel	٠	٠	-
Tyre repair kit	-	-	٠
Electronic code immobilizer	٠	٠	٠
Internally operated central locking	•	•	•
Automatic locking doors $m{\delta}$ boot (activated by vehicle moving)	٠	٠	•
Locking fuel filler cap	٠	•	•

### **COMFORT & CONVENIENCE**

Adaptive suspension system	•	٠	٠
Electric power steering with reach-and-rake-adjustable steering column	٠	٠	٠
Automatic dual zone climate control	•	•	•
Privacy Glass	•	٠	٠
Electric $\boldsymbol{\vartheta}$ heated door mirrors with LED side indicators	•	•	•
Electric folding door mirrors with exterior courtesy LED lighting	•	٠	٠
Electric parking brake (includes hill assist)	•	•	•
Front central console with two Cup Holders	•	•	٠
Two front interior light with reading spotlights $\boldsymbol{\vartheta}$ rear interior light with timer	•	٠	•



# EQUIPMENT

- STANDARD
- O OPTIONAL
- UNAVAILABLE





WAGON

GT FASTBACK GT SPORTS-GT WAGON

FASTBA

PHEV

COMFORT & CONVENIENCE			
Rear footwell LED lighting	•	•	•
Front windscreen wiper with 'Magic Wash' cleaning system	•	•	•
Heated rear windscreen with integrated antenna	•	٠	•
Illuminated glove box	•	٠	٠
Illuminated vanity mirrors	•	٠	٠
LED interior lighting (roof, storage spaces, load area)	•	٠	٠
Map pockets on front seat backs	•	٠	٠
Multi-function Trip Computer	•	٠	٠
Peugeot i-Cockpit™	•	•	•
Peugeot i-Cockpit™: configurable 12.3″ head-up digital instrument panel	٠	٠	٠
Peugeot i-Cockpit™: 10″ capacitive touch-screen	•	•	•
Peugeot i-Cockpit™: compact sports steering wheel	•	•	•
One-touch electric front & rear windows with pinch protection	•	•	•
Parking sensors: Front & rear	•	•	٠
Colour reversing & front cameras with 360° vision	•	•	•
Fully automated parking assistance	•	•	•
Keyless entry & push button start	•	•	•
Power folding door mirrors with blind spot detection indicator & auto dipping function in reverse gear	٠	٠	٠
Two reading spotlights (in rear)	•	•	•
Rear armrest with ski flap $\delta$ two Cup Holders	•	•	•
Rear centre console air vents	•	•	•
Two rear coat hooks	•	•	•
Remote central locking (two remotes)	•	•	•

COMFORT & CONVENIENCE			
Drive mode rocker switch	•	•	•
1/3 – 2/3 folding rear seat	•	•	•

#### **INTERIOR FEATURES** Aikinite contrast stitching to armrest, gear lever gaiter & dashboard fascia Blue ambient lighting to front door panels, storage, footwells & Cup Holders ۲ Dashboard, front & rear door panel finish: carbon effect Four fixing rings (in load area) Flocked front door pocket base Flocked glove box interior Gear lever: Automatic in full grain leather & satin steel chrome Mistral floor mats with Aikinite contrast stitching Mistral full-grain perforated leather steering wheel with Aikinite stitch detail & chrome 'GT' emblem Roof lining: Mistral black ۲ Satin chrome dashboard trim Satin chrome digital instrument panel trim Satin chrome interior door handles

IN CAR ENTERTAINMENT & COMMUNICATION			
FOCAL® 10-speaker premium audio with dedicated amplifier & subwoofer	•	٠	٠
Bluetooth® telephone facility	•	•	•



# EQUIPMENT

- STANDARD
- O OPTIONAL
- UNAVAILABLE





GT FASTBACK GT SPORTS- GT FASTBACK WAGON PHEV

IN CAR ENTERTAINMENT & COMMUNICATION			
DAB Radio (Digital Audio Broadcasting)	•	٠	٠
Mirror Screen®: Apple CarPlay™ , Android Auto & MirrorLink®1	•	٠	•
Four USB Sockets (2x front centre console, 2x rear centre console)	٠	٠	٠
Voice recognition (radio, navigation & telephone features)	•	٠	•
3D Navigation	•	•	•
Two 12V sockets (dashboard & load area)	•	٠	•

HEATING & VENTILATION			
Dual zone climate control air conditioning	•	•	•
Allergen, dust & pollen filter	•	•	•

INSTRUMENTS			
Peugeot i-Cockpit™: head-up digital instrument panel	٠	٠	٠
Digital odometer and digital trip recorder $\delta$ rev counter	•	٠	٠
Distance to next service indicator	•	٠	•
Trip computer	•	•	•
External temperature gauge	•	•	•
Multi-function digital display, warning messages and vehicle check	٠	٠	٠

SEATING			
Seating trim: Nappa mistral full grain leather seat trim <sup>1</sup> with Aikinite double stitch detail	•	•	•
Driver and front passenger seat 8-way electric adjustment (includes electric lumbar adjustment)	•	•	•



GT FASTBACK GT SPORTS-WAGON GT FASTBACK PHEV

٠	٠	٠
•	•	•
٠	•	•
•	•	•
•	•	•
	•	• • • • • • • • • • • • •

### EXTERIOR FEATURES

Opening panoramic glass sunroof	0	0	0
Roof rails	-	٠	-
Gloss black exterior package	٠	٠	٠
Nera black rear lower diffuser	٠	٠	٠
Nera black door mirror shells	٠	٠	٠
Gloss black strip rear cluster connecting strip	٠	٠	٠
'GT' emblems on rear doors	٠	٠	٠
'Hybrid' emblems on rear doors	-	-	٠
Radiator grille: chrome edge trim with chequered design and '508' front badge	٠	٠	٠
Body-colour exterior door handles	•	٠	٠
Sports front bumper design	٠	٠	٠
Stainless steel front door sill scuff plates	•	٠	•
Twin exhaust outlets	•	٠	٠
18" Sperone two tone diamond cut alloy wheels	-	-	٠
19" Augusta dust grey diamond cut alloy wheels	٠	٠	-



# EQUIPMENT

- STANDARD
- O OPTIONAL
- UNAVAILABLE

GT FASTBACK GT SPORTS- GT FASTBACK WAGON PHEV

EXTERIOR LIGHTING & VISIBILITY			
Full LED headlights	•	•	٠
LED sequenced unlock / lock pattern	•	•	•
Door mirror mounted LED courtesy approach lights	•	•	•
LED daytime running lights built into the headlamp unit & bumper	•	٠	٠
LED side indicator lights integrated into door mirrors	•	•	•
Two rear numberplate lights	•	•	•
Rear LED PEUGEOT signature 'Claw Effect' lights with dynamic lighting function	•	٠	٠
Automatic lights	•	•	•
Automatic windscreen wipers	•	•	•
Auto dimming electro-chromatic exterior side mirrors	•	•	•
Auto dimming electro-chromatic rear view mirror	•	•	•
'Guide me home' light function	•	•	•



## TECHNICAL SPECIFICATIONS

- STANDARD
- O OPTIONAL
- UNAVAILABLE

GTE



GT SPORTSWAGON GT FASTBACK PHEV

### INTERNAL COMBUSTION ENGINE

Drivetrain	1.6 litre turbo petrol	1.6 litre turbo petrol	1.6 litre turbo hybrid
Cylinders	4	4	4
Cubic capacity (cc)	1598	1598	1598
Maximum power (kW @ rpm)	165 @ 5500	165 a 5500	133 @ 60001
Maximum torque (Nm @ rpm)	300 @ 2750	300 @ 2750	300 @ 3000
Induction	Turbo charged	Turbo charged	Turbo charged
Emission standard	Euro 6	Euro 6	Euro 6

ELECTRIC MOTOR (GT FASTBACK PHEV only)	
Electric motor (integrated with the e-EAT8 gearbox)	1 at the front
Maximum power (kW @ rpm)	81@2500
Maximum torque (Nm @ rpm)	320@500-2500
Battery	Li-ion
Battery warranty	8 year traction
Battery Capacity (kWh)/Battery Power (kW)	11.5 / 80
On Board Charger (kW)	3.7

COMBINED PERFORMANCE (Petrol engine & electric motor - GT FASTBACK PHEV only)		
Maximum power (kW @ rpm)	165 @ 6000	
Maximum torque (Nm @ rpm)	360 @ 2750	

## TRANSMISSION

Type

8-speed Efficient Automatic Transmission (EAT)



GT FASTBACK PHEV

GT FASTBACK GT S

GT SPORTSWAGON

PERFORMANCE			
Maximum speed (km/h)	250 (limited)	250 (limited)	250 (limited)
Acceleration 0-100km/h (sec) <sup>2</sup>	8.1	8.2	8.3

WHEELS & TYRES			
Wheel diameter	235/40 R19	235/40 R19	235/45 R18
Tyre diameter	19″ Alloy	19″ Alloy	18" Alloy
Spare type	Space saving tyre	Space saving tyre	Tyre repair kit

BRAKES			
Front brakes	Ventilated disc	Ventilated disc	Ventilated disc
Rear brakes	Solid disc	Solid disc	Solid disc

STEERING			
Power steering	Electric	Electric	Electric

WEIGHTS (kg)			
Gross vehicle mass	1999	2027	2270
Kerb weight	1420	1430	1720
Tare weight	1385	1395	1695
Maximum braked towing load	1600	1600	1330
Maximum unbraked towing load	750	745	745



## **TECHNICAL SPECIFICATIONS**

- STANDARD
- O OPTIONAL
- UNAVAILABLE



GT FASTBACK



GT SPORTSWAGON GT FASTBACK PHEV

DIMENSIONS (mm)			
Length	4750	4790	4750
Width	1860	1860	1860
Height	1410	1420	1410
Wheelbase	2800	2800	2800

FUEL & EMISSIONS*			
Combined Cycle (I/100km)	5.5	5.5	1.8
City Cycle (I/100km)	6.8	6.8	n/a
Highway Cycle (I/100km)	4.8	4.8	n/a
CO² emissions (g/km)	127	127	40.1
Fuel tank capacity (I)	62	62	43

**BOOT VOLUMES** 

## 508 GT FASTBACK & GT PHEV FASTBACK







**508 GT SPORTSWAGON** 

### 530 Litres with all seats in place

1537 Litres with 2nd row folded down



1780 Litres with 2nd row folded down

CONFIGURE



ැටි



**PEUGEOT 508 - EQUIPMENT & TECHNICAL SPECIFICATIONS** 





Peugeot Citroën Australia offers this information as a general guide to product specifications. All data is believed to be correct as at August 2022, however, as development is an ongoing process, changes may occur from time to time which will not necessarily reflected herein. Therefore, Peugeot Citroën Australia reserves the right to change specifications without notice. Accordingly, this information should not be regarded as an infallible guide to correct specifications, nor does it constitute an offer for sale of any particular vehicle. Whilst all care has been taken to provide you with information in regards to the general use of PEUGEOT products, you should not rely solely on the information provided in this brochure. Dealers are not agents of Peugeot Citroën Australia and have absolutely no authority to bind Peugeot Citroën Australia by an express or implied undertaking or representation. Peugeot Citroën Australia is the trading name of Inchcape European Automotive Pty Limited (ABN 97 070 000 789).

\*Fuel consumption results are based on NEDC's standard test procedure to provide customers with a basis for comparison of the performance of vehicles in accordance with ADR 81/02 only. No test can simulate all 'real world' driving conditions. Actual on-road fuel consumption is will vary due to factors such as traffic conditions, vehicle conditions and load, fuel quality and how the vehicle is driven. More information at www.greenvehicleguide.gov.au.

